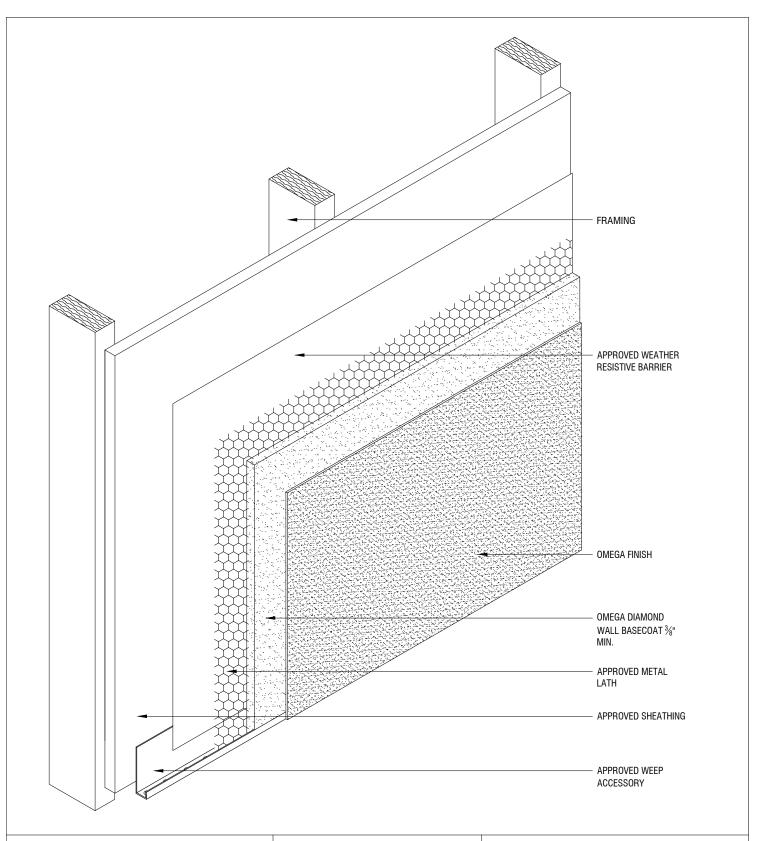
Table of Contents

DWS 01	APPLICATION OVER OPEN FRAMING
DWS 02	TYPICAL TERMINATION AT FOUNDATION
DWS 03	TYPICAL TERMINATION AT DECK
DWS 04	HORIZONTAL \ VERTICAL TYPICAL CONTROL JOINT
DWS 05	TYPICAL EXPANSION JOINTS
DWS 06	TYPICAL CORNER DETAILS
DWS 07FLASH	ING MEMBRANE AND WRB APPLICATIONS SEQUENCE
DWS 08 FLASH	ING MEMBRANE AND WRB APPLICATIONS SEQUENCE
DWS 09	TYPICAL TERMINATION AT WINDOW HEAD AND SILL
DWS 10	TYPICAL PARAPET WITH METAL CAP
DWS 11	TYPICAL PARAPET
DWS 12	ROOF/WALL KICK-OUT FLASHING DETAIL
DWS 13	TYPICAL FOAM PLANT-ONS
DWS 14	SOFFIT AND EVE TERMINATIONS

DISCLAIMER

Omega Products International [Manufacturer] MAKES NO WARRANTY OF MERCHANTABILITY OR FITNESS FOR A PARTICULAR PURPOSE WITH RESPECT TO THE PRODUCT(S) SOLD HEREIN. The recommendations, suggestions, statements and technical data are based on the best knowledge available to Manufacturer and are given for informational purposes ONLY and without any responsibility for their use. It is expressly understood and agreed, as a condition of the use of this product, that the buyer's sole and exclusive remedy for any claimed defective product against Manufacturer shall be the replacement of products actually proven to be defective. Handling and use of the products are beyond the control of Manufacturer; therefore, no warranty is made, expressed or implied, as to the results obtained from the use of the product or against any claims for infringement of patents resulting from use of the product. Under no circumstance shall Manufacturer be liable for incidental or consequential damages arising out of the use or the improper application of the product. Before applying the product, the user shall determine the suitability of the product for his/her independent use, assuming all risks and liability whatsoever in connection therewith. This writing constitutes a complete and exclusive statement of the understanding between Manufacturer and Buyer.





CORPORATE OFFICE 1681 CALIFORNIA AVE., CORONA, CA 92881 E-MAIL: INFO@OMEGA-PRODUCTS.COM WEBSITE: WWW.OMEGA-PRODUCTS.COM

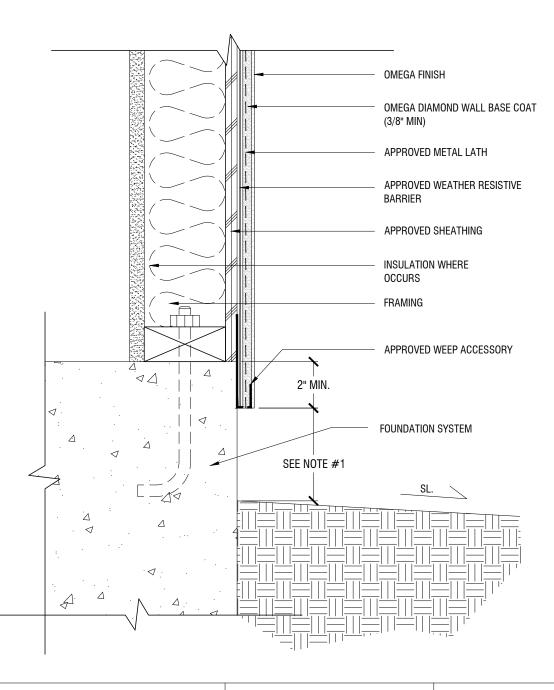
DIAMOND WALL ONE-COAT SYSTEM DETAILS

APPLICATION OVER APPROVED SHEATHING

SCALE: 3"=1'-0"

DRAWING NO.: DWS 01.00 DRAWN: MARCH 2017

4" MIN. ABOVE GRADE, 2" MIN. ABOVE PAVED SURFACES/HARDSCAPE, OR AS SPECIFIED BY LOCAL CODE



THE ARCHITECTURE, ENGINEERING, AND DESIGN OF THE PROJECT USING OMEGA PRODUCTS IS THE RESPONSIBILITY OF THE PROJECT'S DESIGN PROFESSIONAL. ALL SYSTEMS MUST COMPLY WITH LOCAL BUILDING CODES AND STANDARDS. THIS DETAIL IS FOR GENERAL INFORMATION AND GUIDANCE ONLY, AND OMEGA SPECIFICALLY DISCLAIMS ANY LIABILITY FOR THE USE OF THIS DETAIL AND FOR THE ARCHITECTURE, DESIGN, ENGINEERING, OR WORKMANSHIP OF ANY PROJECT. THE PROJECT DESIGN PROFESSIONAL DETERMINES, IN ITS SOLE DISCRETION, WHETHER THIS DETAIL OR A FUNCTIONALLY EQUIVALENT ALTERNATIVE IS BEST SUITED FOR THE THE PROJECT. USE OF A FUNCTIONALLY EQUIVALENT DETAIL DOES NOT VIOLATE OMEGA'S WARRANTY. THIS DETAIL IS SUBJECT TO CHANGE WITHOUT NOTICE. CONTACT OMEGA TO INSURE YOU HAVE THE MOST RECENT VERSION.



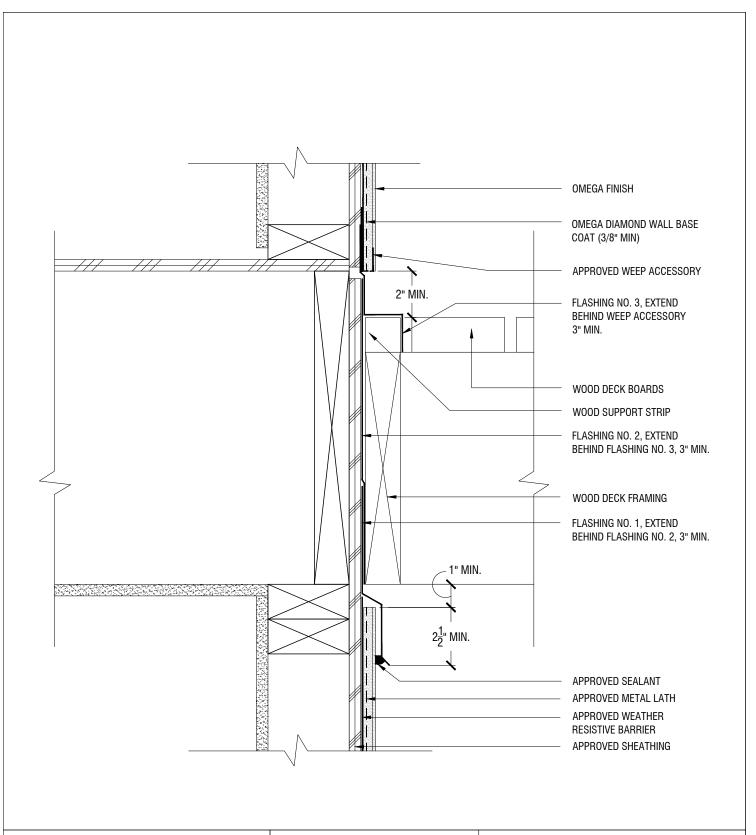
CORPORATE OFFICE 1681 CALIFORNIA AVE., CORONA, CA 92881 E-MAIL: INFO@OMEGA-PRODUCTS.COM WEBSITE: WWW.OMEGA-PRODUCTS.COM

DIAMOND WALL ONE-COAT SYSTEM DETAILS

TYPICAL TERMINATION AT FOUNDATION

SCALE: 3"=1'-0"

DRAWING NO.: DWS 02.00 DRAWN: MARCH 2017





CORPORATE OFFICE 1681 CALIFORNIA AVE., CORONA, CA 92881 E-MAIL: INFO@OMEGA-PRODUCTS.COM WEBSITE: WWW.OMEGA-PRODUCTS.COM

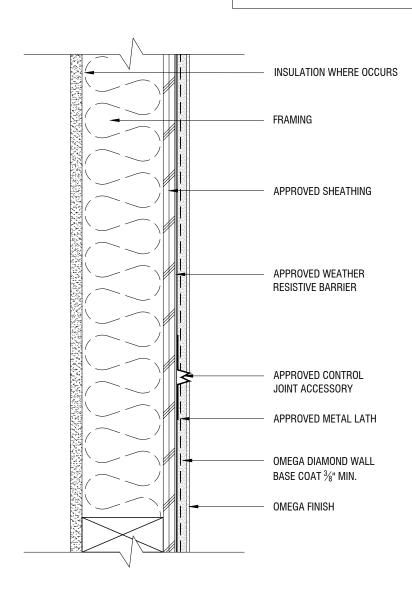
DIAMOND WALL ONE-COAT SYSTEM DETAILS

TYPICAL TERMINATION AT DECK

SCALE: 3"=1'-0"

DRAWING NO.: DWS 03.00 | DRAWN: MARCH 2017

- RESTRICT USE OF THIS DETAIL TO AREA WHERE MINIMAL MOVEMENT IS ANTICIPATED
- IF MOVEMENT IS ANTICIPATED REFER TO OMEGA DWIS 05.00.
- 3. AESTHETIC JOINTS MAY BE INSTALLED OVER METAL LATH AND WIRE TIED.



THE ARCHITECTURE, ENGINEERING, AND DESIGN OF THE PROJECT USING OMEGA PRODUCTS IS THE RESPONSIBILITY OF THE PROJECT'S DESIGN PROFESSIONAL. ALL SYSTEMS MUST COMPLY WITH LOCAL BUILDING CODES AND STANDARDS. THIS DETAIL IS FOR GENERAL INFORMATION AND GUIDANCE ONLY, AND OMEGA SPECIFICALLY DISCLAIMS ANY LIABILITY FOR THE USE OF THIS DETAIL AND FOR THE ARCHITECTURE, DESIGN, ENGINEERING, OR WORKMANSHIP OF ANY PROJECT. THE PROJECT DESIGN PROFESSIONAL DETERMINES, IN ITS SOLE DISCRETION, WHETHER THIS DETAIL OR A FUNCTIONALLY EQUIVALENT ALTERNATIVE IS BEST SUITED FOR THE THE PROJECT. USE OF A FUNCTIONALLY EQUIVALENT DETAIL DOES NOT VIOLATE OMEGA'S WARRANTY. THIS DETAIL IS SUBJECT TO CHANGE WITHOUT NOTICE. CONTACT OMEGA TO INSURE YOU HAVE THE MOST RECENT VERSION.



CORPORATE OFFICE 1681 CALIFORNIA AVE., CORONA, CA 92881 E-MAIL: INFO@OMEGA-PRODUCTS.COM WEBSITE: WWW.OMEGA-PRODUCTS.COM

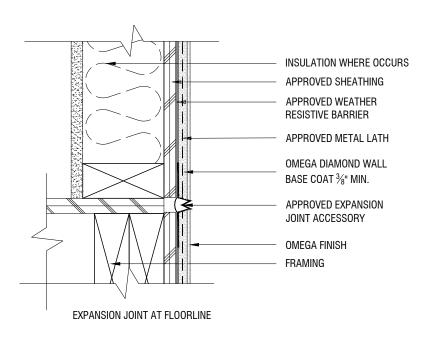
DIAMOND WALL ONE-COAT SYSTEM DETAILS

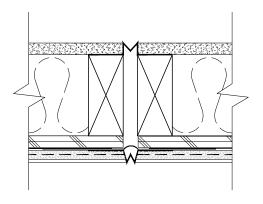
HORIZONTAL \ VERTICAL TYPICAL CONTROL JOINT

SCALE: 3"=1'-0"

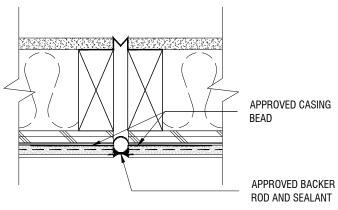
DRAWING NO.: DWS 04.00 DRAWN: MARCH 2017

AN OPTIONAL FLASHING MEMBRANE MAY BE USED BEHIND 1. THE EXPANSION JOINT.





VERTICAL EXPANSION JOINT WITH APPROVED **EXPANSION JOINT ACCESSORY**



VERTICAL EXPANSION JOINT WITH BACKER ROD AND SEALANT

THE ARCHITECTURE, ENGINEERING, AND DESIGN OF THE PROJECT USING OMEGA PRODUCTS IS THE RESPONSIBILITY OF THE PROJECT'S DESIGN PROFESSIONAL. ALL SYSTEMS MUST COMPLY WITH LOCAL BUILDING CODES AND STANDARDS. THIS DETAIL IS FOR GENERAL INFORMATION AND GUIDANCE ONLY, AND OMEGA SPECIFICALLY DISCLAIMS ANY LIABILITY FOR THE USE OF THIS DETAIL AND FOR THE ARCHITECTURE, DESIGN, ENGINEERING, OR WORKMANSHIP OF ANY PROJECT. THE PROJECT DESIGN PROFESSIONAL DETERMINES, IN ITS SOLE DISCRETION, WHETHER THIS DETAIL OR A FUNCTIONALLY EQUIVALENT ALTERNATIVE IS BEST SUITED FOR THE THE PROJECT. USE OF A FUNCTIONALLY EQUIVALENT DETAIL DOES NOT VIOLATE OMEGA'S WARRANTY. THIS DETAIL IS SUBJECT TO CHANGE WITHOUT NOTICE. CONTACT OMEGA TO INSURE YOU HAVE THE MOST RECENT VERSION.



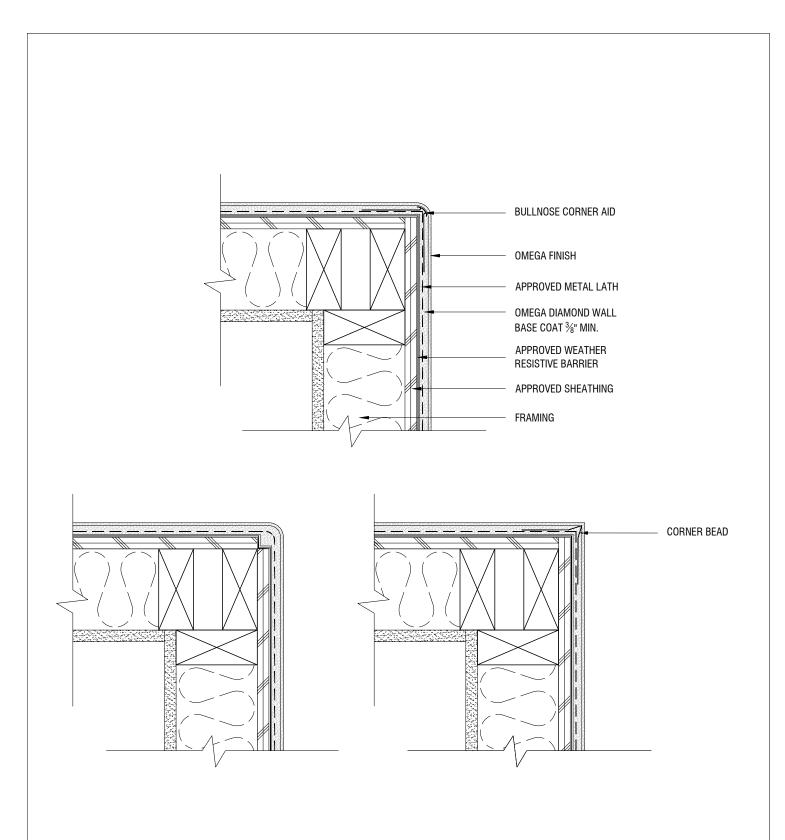
CORPORATE OFFICE 1681 CALIFORNIA AVE., CORONA, CA 92881 E-MAIL: INFO@OMEGA-PRODUCTS.COM WEBSITE: WWW.OMEGA-PRODUCTS.COM

DIAMOND WALL ONE-COAT SYSTEM DETAILS

TYPICAL EXPANSION JOINTS

SCALE: 3"=1'-0"

DRAWING NO.: DWS 05.00 DRAWN: MARCH 2017





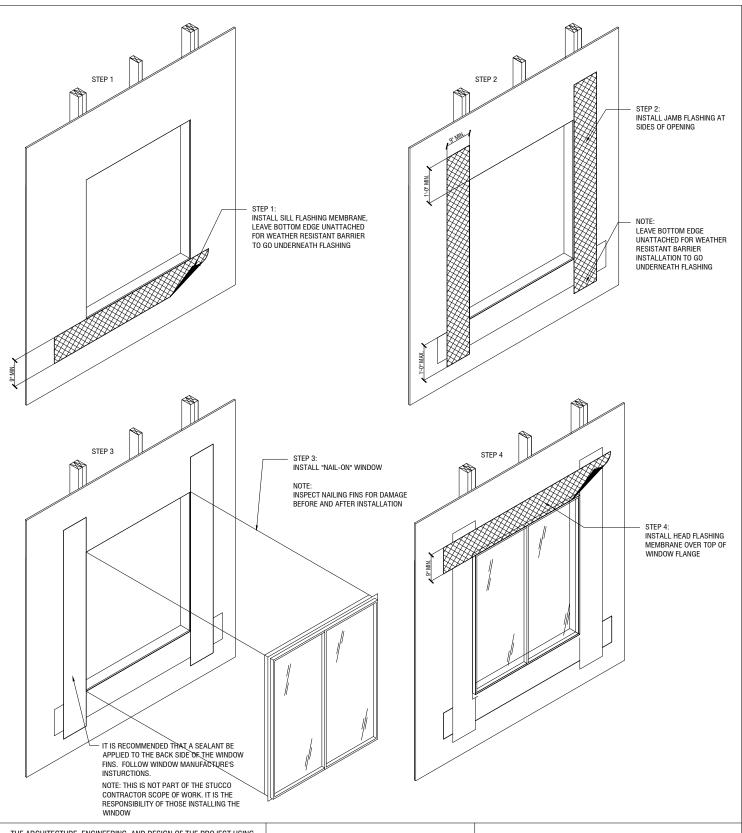
CORPORATE OFFICE 1681 CALIFORNIA AVE., CORONA, CA 92881 E-MAIL: INFO@OMEGA-PRODUCTS.COM WEBSITE: WWW.OMEGA-PRODUCTS.COM

DIAMOND WALL ONE-COAT SYSTEM DETAILS

TYPICAL CORNER DETAILS

SCALE: 3"=1'-0"

DRAWING NO.: DWS 06.00 DRAWN: MARCH 2017





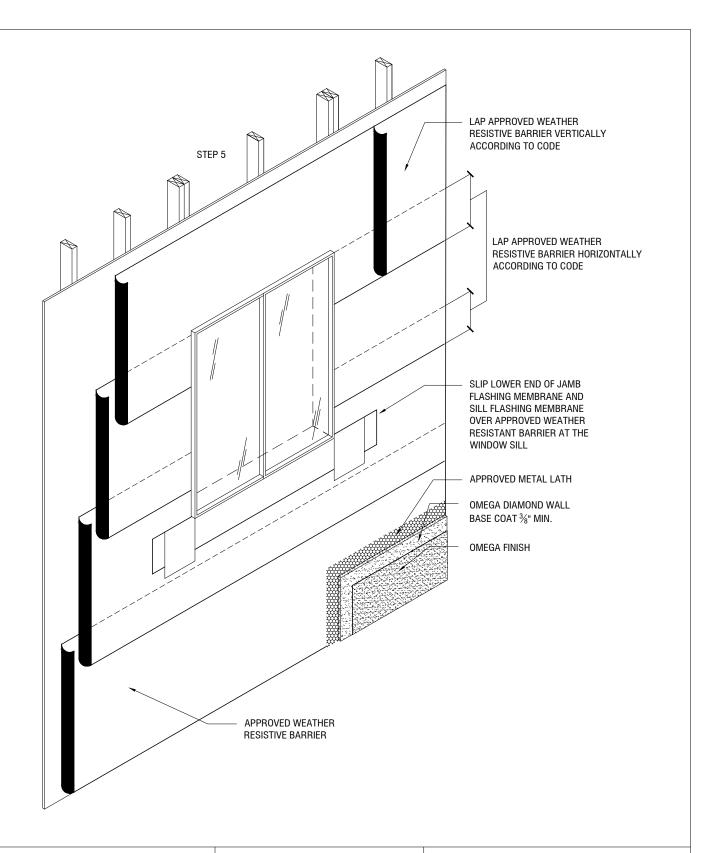
CORPORATE OFFICE 1681 CALIFORNIA AVE., CORONA, CA 92881 E-MAIL: INFO@OMEGA-PRODUCTS.COM WEBSITE: WWW.OMEGA-PRODUCTS.COM

DIAMOND WALL ONE-COAT SYSTEM DETAILS

FLASHING MEMBRANE AND WEATHER RESISTIVE BARRIER APPLICATIONS **SEQUENCE**

SCALE: 3"=1'-0"

DRAWING NO.: DWS 07.00 DRAWN: NUANTEC202017



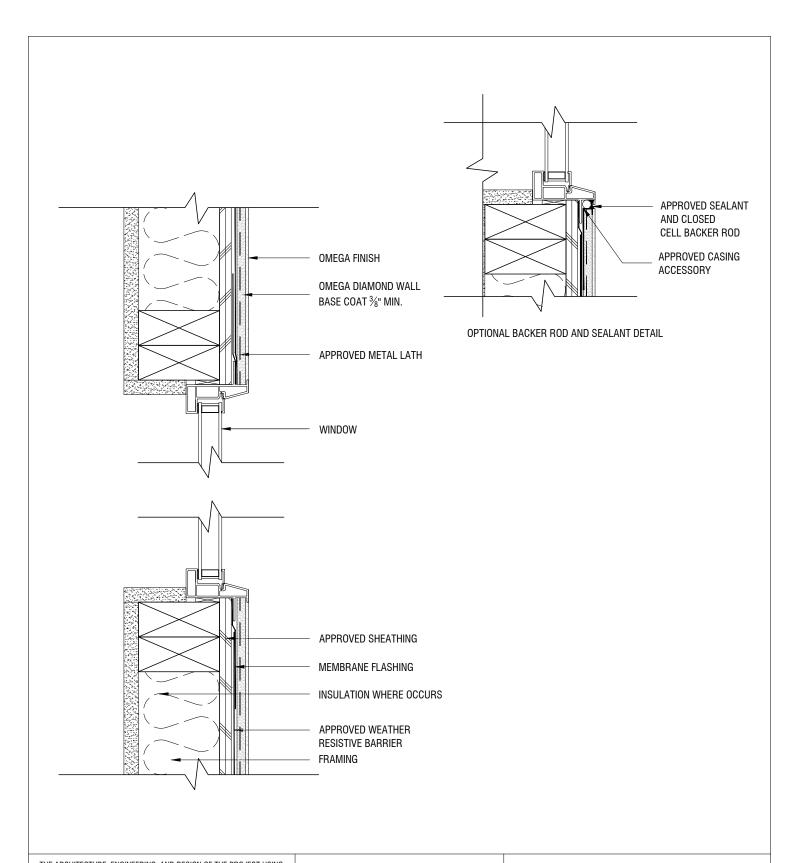


CORPORATE OFFICE 1681 CALIFORNIA AVE., CORONA, CA 92881 E-MAIL: INFO@OMEGA-PRODUCTS.COM WEBSITE: WWW.OMEGA-PRODUCTS.COM

DIAMOND WALL ONE-COAT SYSTEM DETAILS

FLASHING MEMBRANE AND WEATHER RESISTIVE BARRIER APPLICATIONS **SEQUENCE**

SCALE:1/12"=1'-0" DRAWING NO.: DWS 08.00 DRAWN: WANTE 202017





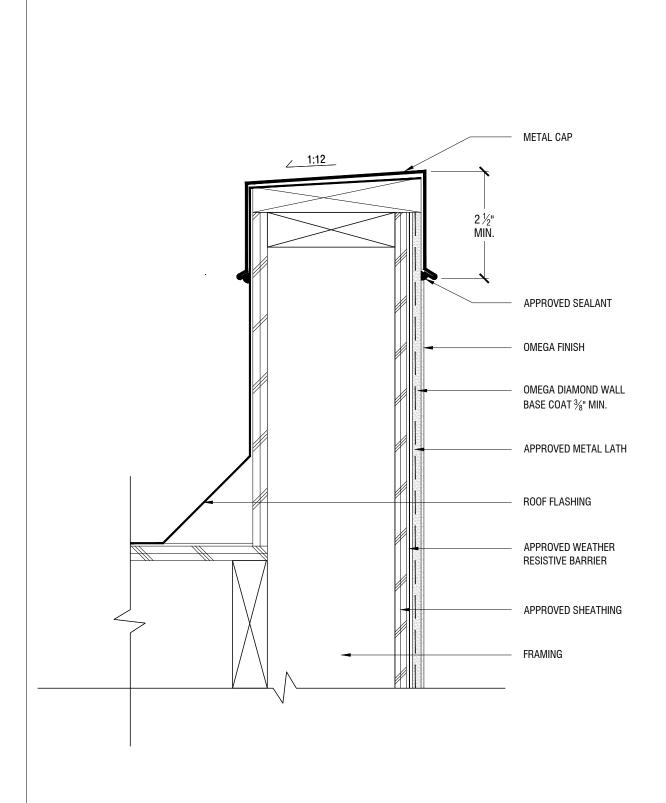
CORPORATE OFFICE 1681 CALIFORNIA AVE., CORONA, CA 92881 E-MAIL: INFO@OMEGA-PRODUCTS.COM WEBSITE: WWW.OMEGA-PRODUCTS.COM

DIAMOND WALL ONE-COAT SYSTEM DETAILS

TYPICAL TERMINATION AT WINDOW HEAD AND SILL

SCALE: 3"=1'-0"

DRAWING NO.: DWS 09.00 DRAWN: MARCH 2017





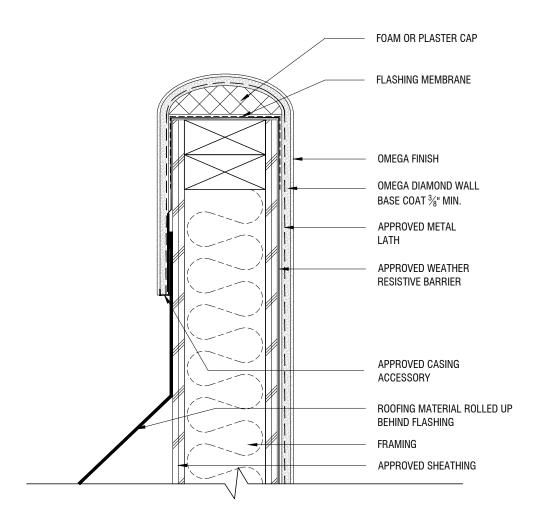
CORPORATE OFFICE 1681 CALIFORNIA AVE., CORONA, CA 92881 E-MAIL: INFO@OMEGA-PRODUCTS.COM WEBSITE: WWW.OMEGA-PRODUCTS.COM

DIAMOND WALL ONE-COAT SYSTEM DETAILS

TYPICAL PARAPET WITH METAL CAP

SCALE: 3"=1'-0"

DRAWING NO.: DWS 10.00 DRAWN: MARCH 2017



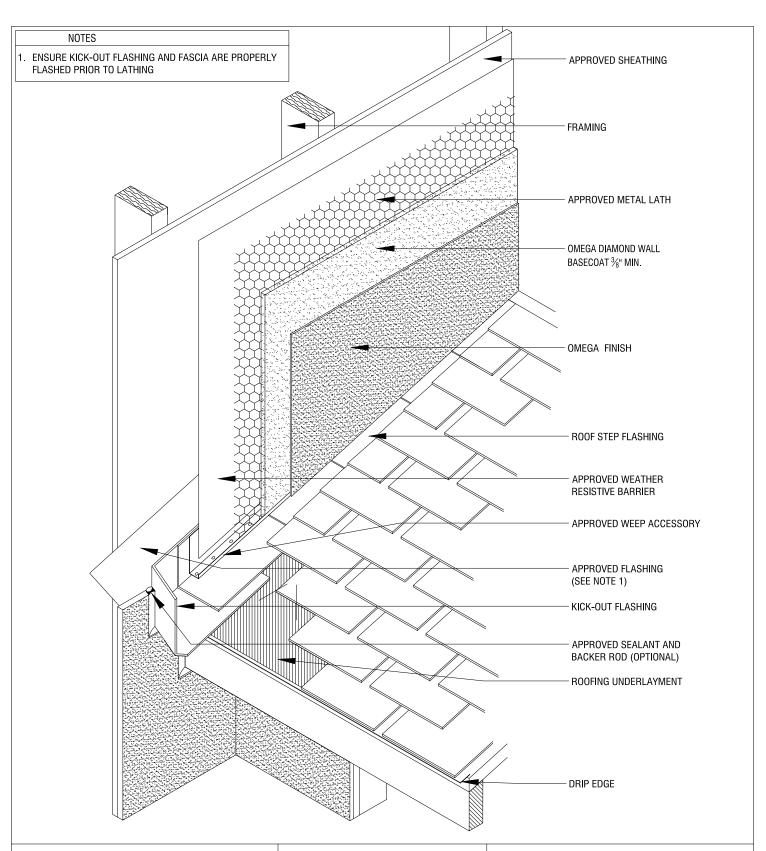


CORPORATE OFFICE 1681 CALIFORNIA AVE., CORONA, CA 92881 E-MAIL: INFO@OMEGA-PRODUCTS.COM WEBSITE: WWW.OMEGA-PRODUCTS.COM

DIAMOND WALL ONE-COAT SYSTEM DETAILS

TYPICAL PARAPET

DRAWING NO.: DWS 11.00 DRAWN: MARCH 2017 SCALE: 3"=1'-0"





CORPORATE OFFICE 1681 CALIFORNIA AVE., CORONA, CA 92881 E-MAIL: INFO@OMEGA-PRODUCTS.COM WEBSITE: WWW.OMEGA-PRODUCTS.COM

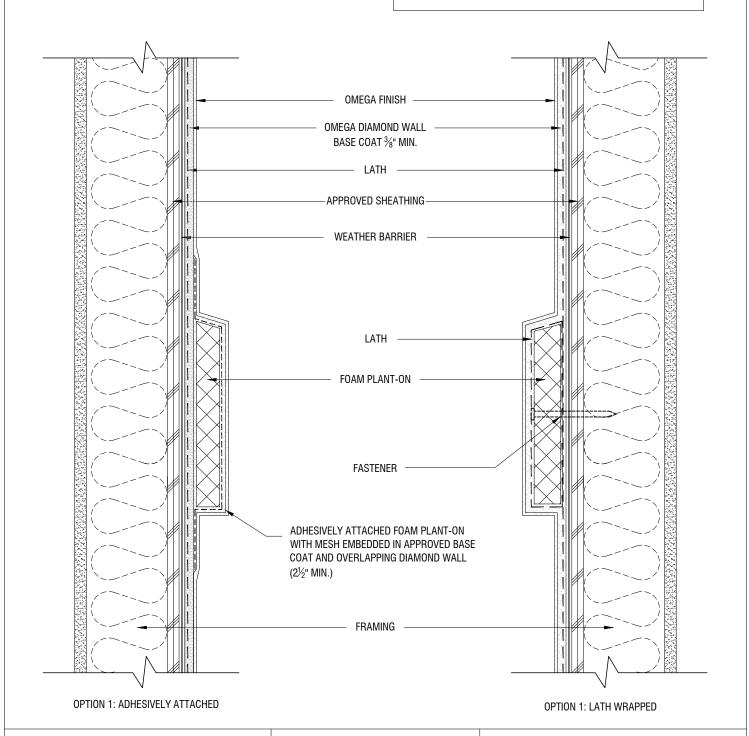
DIAMOND WALL ONE-COAT SYSTEM DETAILS

ROOF/WALL KICK-OUT FLASHING **DETAIL**

SCALE: 3"=1'-0"

DRAWING NO.: DWS 12.00 DRAWN: MARCH 2017

OPTION 1 PREFERRED. 1.



THE ARCHITECTURE, ENGINEERING, AND DESIGN OF THE PROJECT USING OMEGA PRODUCTS IS THE RESPONSIBILITY OF THE PROJECT'S DESIGN PROFESSIONAL. ALL SYSTEMS MUST COMPLY WITH LOCAL BUILDING CODES AND STANDARDS. THIS DETAIL IS FOR GENERAL INFORMATION AND GUIDANCE ONLY, AND OMEGA SPECIFICALLY DISCLAIMS ANY LIABILITY FOR THE USE OF THIS DETAIL AND FOR THE ARCHITECTURE, DESIGN, ENGINEERING, OR WORKMANSHIP OF ANY PROJECT. THE PROJECT DESIGN PROFESSIONAL DETERMINES, IN ITS SOLE DISCRETION, WHETHER THIS DETAIL OR A FUNCTIONALLY EQUIVALENT ALTERNATIVE IS BEST SUITED FOR THE THE PROJECT. USE OF A FUNCTIONALLY EQUIVALENT DETAIL DOES NOT VIOLATE OMEGA'S WARRANTY. THIS DETAIL IS SUBJECT TO CHANGE WITHOUT NOTICE. CONTACT OMEGA TO INSURE YOU HAVE THE MOST RECENT VERSION.



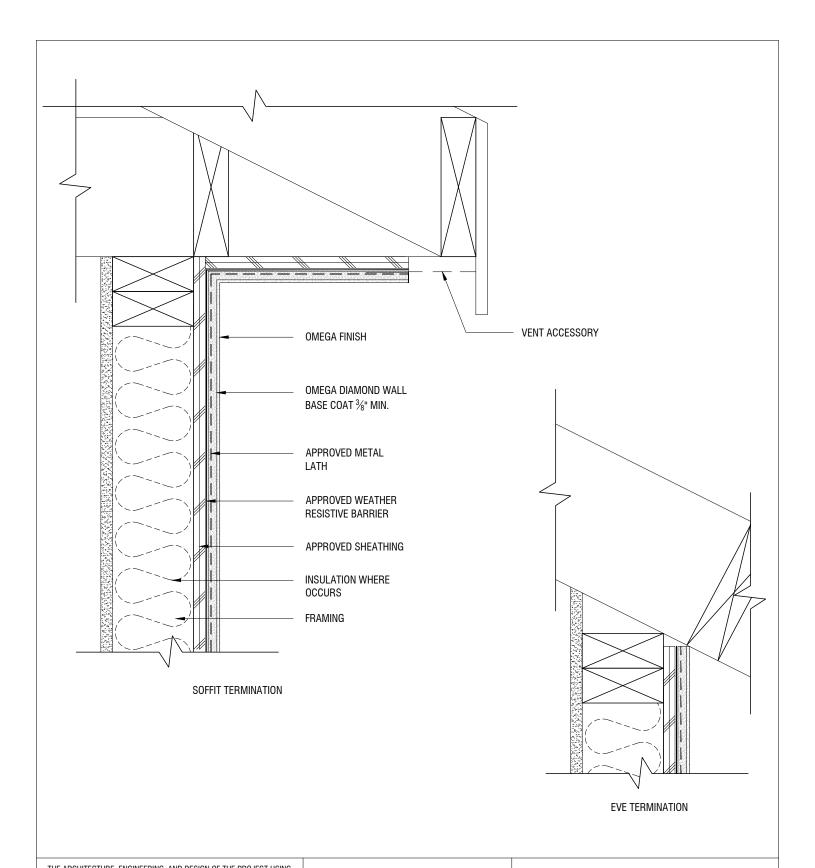
CORPORATE OFFICE 1681 CALIFORNIA AVE., CORONA, CA 92881 E-MAIL: INFO@OMEGA-PRODUCTS.COM WEBSITE: WWW.OMEGA-PRODUCTS.COM

DIAMOND WALL ONE-COAT SYSTEM DETAILS

TYPICAL FOAM PLANT-ONS

SCALE: 3"=1'-0"

DRAWING NO.: DWS 13.00 DRAWN: MARCH 2017





CORPORATE OFFICE 1681 CALIFORNIA AVE., CORONA, CA 92881 E-MAIL: INFO@OMEGA-PRODUCTS.COM WEBSITE: WWW.OMEGA-PRODUCTS.COM

DIAMOND WALL ONE-COAT SYSTEM DETAILS

SOFFIT AND EVE TERMINATIONS

SCALE: 3"=1'-0"

DRAWING NO.: DWS 14.00 DRAWN: MARCH 2017